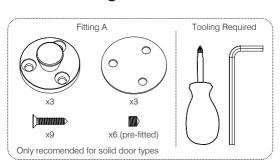
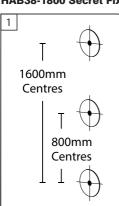
ENDURANCE TO Solid & Society Composite Doors

HAB38-1800 Secret Fix Fitting Instructions



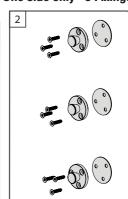
HAB38-1800 Secret Fix - One side only - 3 Fixings



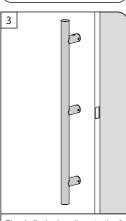
Suitably line the holes up on 'Fitting A' to where the handle will be fitted on the door, making sure it is straight.

making sure it is straight.

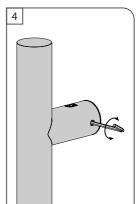
Optional: Use the provided template to ensure correct alignment. (See box)



Using the screws provided, screw 'fitting A' to the 3 positions where you have marked, one on the top marking one on the middle and one on the bottom. make sure it is secure.



Simply fix the handle onto the 3 fittings that are now securely on the door.



Tighten the grub screws at the top, middle and bottom fixing the handle to 'Fitting A'.

www.endurancedoors.co.uk

PART NO.	HAB38-1800-SF-SSS
QUANTITY	1
LENGTH	1800mm
DESCRIPTION	38mm Supa Inline Pull Bar
FINISH	Satin
FIXING	Secret Fix
MATERIAL	316 Stainless Steel